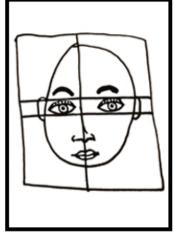
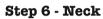
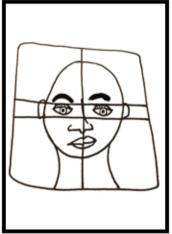
Step 5 - Ears



Add two inward facing C shapes on the outside of the face (on level with the eyes).





Add a wide, inward facing line from each side of the head to the bottom of the page.

## Finish



Now it's time to rub out the guidelines, add hair and personalise your portrait, to make it look like you!



